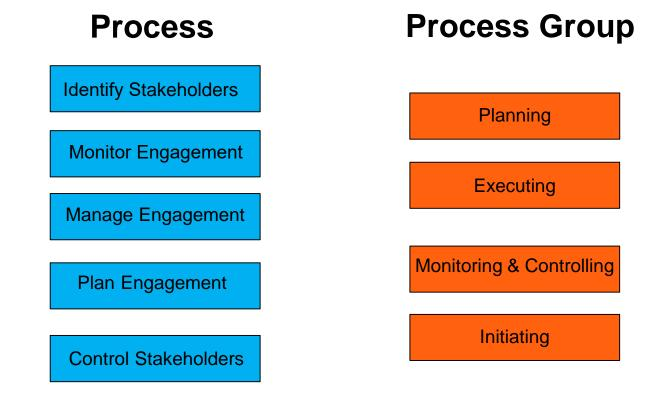
### **New Item Types**

PROTOTYPE

Match each process in Project Stakeholder Management with its associated Process Group. (Drag the correct process to the process group. Note all process groups will not be used.)



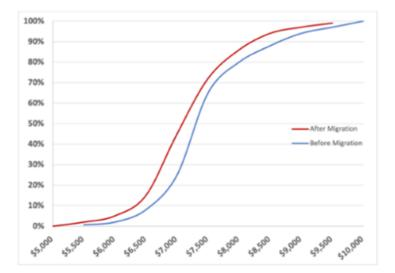
Drag and drop questions

For questions on definitions and process order, the PMP may include items that leverage a drag and drop question. In the example on the left, candidates will drag the process to match up to its respective process group.

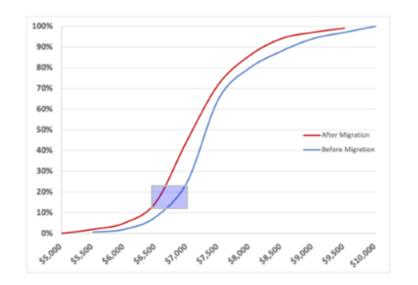
### **New Item Types**

Click the area where the cost will increase the most.

Before clicking an area



After clicking an area



Hot area questions

This next prototype is called a hot area question. Candidates will be asked to interact with a digital graphic by clicking the area that corresponds with specific data points on the graphic.

## PROTOTYPE

#### **New Item Types**

Scenario about risk describing a specific issue.

Based on the current risk register and the scenario described, which entry should the project manager edit? (enter the correct ID number in the text box).

Risk reg	gist	er:					
			Likelihood of	Impact if risk			Mitigation
ID		Description	risk occuring	occurs	Severity	Owner	Strategy
	1	Something is ill defined	Medium	High	High		
	2	Project design incomplete	Low	High	High		
	3	Project schedule misunderstood	Low	Medium	Medium		
	4						
	5						

# PROTOTYPE

Fill in the blank questions

This next prototype is called a fill in the blank question.

Candidates will be asked to review some information. After reviewing the information, the candidate will type in the corresponding answer. Sometimes the information will be presented in a paragraph, other times in a table.

Drag and drop, hot area, and fill in the blank questions will be available for PMP exams delivered via computer, both at test centers and via online proctoring.